THE CHINESE UNIVERSITY OF HONG KONG DEPARTMENT OF MATHEMATICS MATH2230A (First term, 2015–2016) Complex Variables and Applications Notes 6 Elementary Functions

6.1 Exponential Function

We have *defined* the exponential function by the following,

 $\exp(z) = e^z = e^{x + \mathbf{i}y} : \stackrel{\text{def}}{=} e^x \cos y + \mathbf{i}e^x \sin y \,.$

There are several *properties* easily obtained as consequences from this definition.

- 1. For $x \in \mathbb{R}$, $\exp(x) = e^{x+i0} = e^x$. So, it coincides with the real function.
- 2. For $y \in \mathbb{R}$, $\exp(\mathbf{i}y) = e^{0+\mathbf{i}y} = \cos y + \mathbf{i} \sin y$.
- 3. Then obviously, $e^x \cdot e^{\mathbf{i}y} = e^{x+\mathbf{i}y}$, which behaves like the index law. We can further prove

 $e^{z_1} \cdot e^{z_2} = e^{z_1+z_2}, \quad \text{for all } z_1, z_2 \in \mathbb{C}.$


- 4. Similar to real case, $e^z \neq 0$ for all $z \in \mathbb{C}$. This follows easily from $|e^z| = e^x$.
- 5. As in the real case, $\exp(0) = e^0 = 1$. For real variable, this is the only case because $x \mapsto e^x$ is one-to-one. However, for $z \in \mathbb{C}$, $e^z = 1$ if and only if $z = 2n\pi \mathbf{i}$ for $n \in \mathbb{Z}$.
- 6. The above actually indicates that $z \in \mathbb{C} \mapsto e^z$ is NOT one-to-one, unlike the real variable. Since $\exp(z) = \exp(z + 2\pi \mathbf{i})$, we say that it has a *period* of $2\pi \mathbf{i}$.

6.1.1 Visualization

With the above properties, we can easily visualize the action of $z \mapsto e^z$. Observe the definition

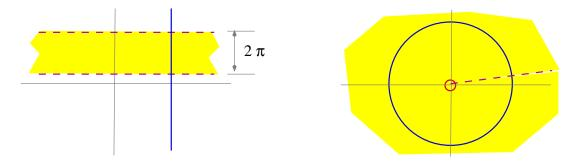
 $\begin{aligned} x+\mathbf{i}y\mapsto e^x\left(\cos y+\mathbf{i}\sin y\right)\,,\\ \text{rectangular form} \qquad \text{this side becomes polar form, } r=e^x \text{ and } \theta=y. \end{aligned}$

From that we immediately get the following. Note that the origin will never be reached in the target. A vertical line (with x = a) will be mapped to a circle (with radius e^a) while a horizontal line (with $y = \beta$) will be mapped to a radial line at an angle β .



EXERCISE 6.1. Imagine the vertical blue line moves from the left $(-\infty)$ to the right (∞) . How will its image circle changes? Do similar imagination for the horizontal green line.

As we have mentioned above, $z \mapsto e^z$ is not one-to-one. But obviously, the vertical lines are mapped to concentric circles in a one-to-one fashion. The non-injective situation occurs on the horizontal lines. In fact, for any horizontal strip of width 2π , the image is the whole $\mathbb{C} \setminus \{0\}$.



EXERCISE 6.2. Try to visualize the pre-images of vertical and horizontal lines. This is non-trivial.

6.2 Elementary Functions

Our attention are on analytic functions. Although there may be many of them, most of the examples are built up from some well-known functions. They are

constant functions, polynomials, rational functions (fractions of two polynomials), and the exponential function.

From the knowledge of real variable, we know that there should also be

trignonometric functions, hyperbolic functions, and finally the logarithm.

All of them are suitably defined for complex variable and they are called *elementary functions*.

6.2.1 Trigonometric and Hyperbolic Functions

There are two major objectives when we try to define them for $z \in \mathbb{C}$. First, they are the same function as in the real case when we put in x + i0. Second, we would like to have most of the important properties of the functions.

Observe from the definition of $\exp(z) = \exp(x + \mathbf{i}y) = e^x \cos y + \mathbf{i}e^x \sin y$, we see that for $y \in \mathbb{R}$, both $\cos y$ and $\sin y$ can be expressed in terms of $\exp(0 + \mathbf{i}y) = e^{\mathbf{i}y}$. In fact,

$$\cos y = \frac{1}{2} \left(e^{\mathbf{i}y} + e^{-\mathbf{i}y} \right), \qquad \sin y = \frac{1}{2\mathbf{i}} \left(e^{\mathbf{i}y} - e^{-\mathbf{i}y} \right) \qquad \text{for } y \in \mathbb{R}.$$

Thus, the natural way to define $\cos z$ and $\sin z$ is simply replace the y in above by z. That is,

$$\cos z :\stackrel{\text{def}}{=} \frac{1}{2} \left(e^{\mathbf{i}z} + e^{-\mathbf{i}z} \right), \qquad \sin z :\stackrel{\text{def}}{=} \frac{1}{2\mathbf{i}} \left(e^{\mathbf{i}z} - e^{-\mathbf{i}z} \right).$$

It achieves the first objective and makes sure that they are generalizations for the real variable functions. Secondly most of the properties of $\cos z$ and $\sin z$ can be obtained as consequences of the definition. To name a few,

1. Both $\sin z$ and $\cos z$ has a period of 2π .

- 2. The identity $\sin^2 z + \cos^2 z = 1$ holds for all $z \in \mathbb{C}$.
- 3. The index law of e^z actually leads to all the compound angle formulas for $\sin z$ and $\cos z$.
- 4. *Warning*. There exists $z \in \mathbb{C}$ such that $|\sin z| \leq 1$ or $|\cos z| \leq 1$.
- 5. It is easy to see that both $\cos z$ and $\sin z$ are entire functions. For example,

$$\cos(x + \mathbf{i}y) = \frac{1}{2} \left(e^y + e^{-y} \right) \cos x + \frac{-\mathbf{i}}{2} \left(e^y - e^{-y} \right) \sin x \,.$$

It can be seen that both the real and imaginary parts are C^{∞} and satisfy the Cauchy-Riemann equations.

6. Then, obviously, $\frac{\mathrm{d}}{\mathrm{d}z}\sin z = \cos z$ and $\frac{\mathrm{d}}{\mathrm{d}z}\cos z = -\sin z$.

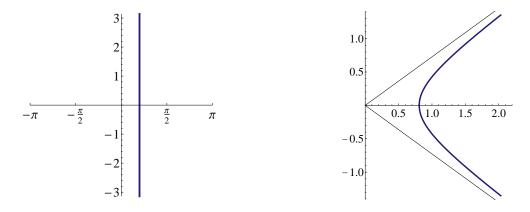
The other trigonometric functions, $\tan z$, $\sec z$, etc., will be defined by $\sin z$ and $\cos z$. Similarly, we have hyperbolic functions, namely,

$$\cosh z :\stackrel{\text{def}}{=} \frac{1}{2} \left(e^z + e^{-z} \right), \qquad \sinh z :\stackrel{\text{def}}{=} \frac{1}{2} \left(e^z - e^{-z} \right) \,.$$

Equivalently, $\cosh(z) = \cos(iz)$ and $\sinh(z) = -i\sin(iz)$. Now, we see that in \mathbb{R} , there is no easy transformation that relates trigonometric functions to hyperbolic functions. But, when they are living in \mathbb{C} , they are indeed very close to each other. The properties of hyperbolic functions are obvious and we do not repeat them here.

6.2.2 Visualization

We will only visualize the function $z \mapsto \cos z$ as an exercise. The calculations and the image of the horizontal lines have similarly worked out in the example of $\sin z$ in Notes 02.



One should similarly work out the visualization for $\cosh z$ and $\sinh z$.